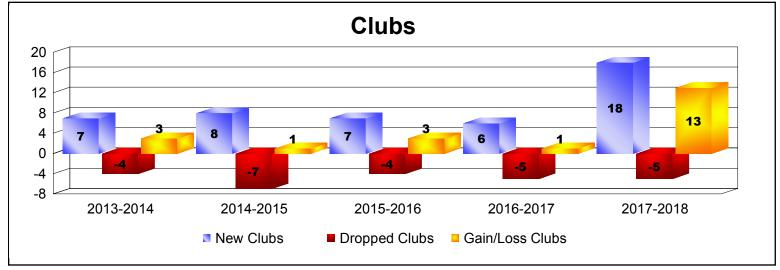
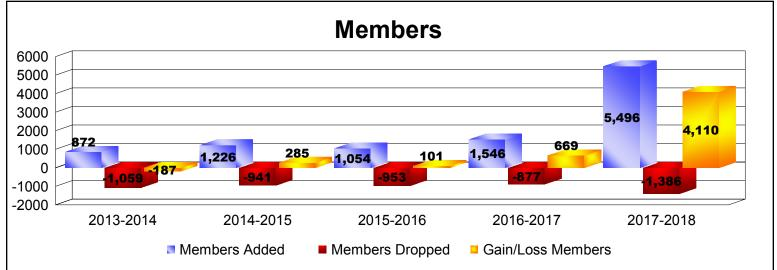
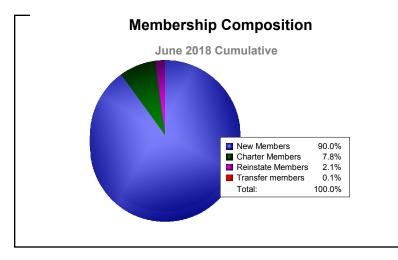
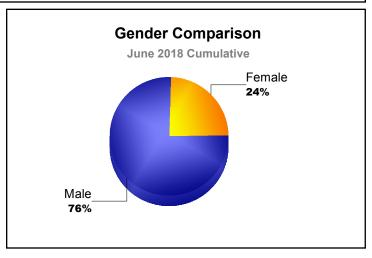
District 324B2 As of June 2018 Cumulative

Year	New Clubs	Dropped Clubs	Gain/ Loss Clubs	New Members	Charter Members	Reinstate Members	Transfer Members	Total Member Added	Total Members Dropped	Gain/ Loss Members
2013-2014	7	-4	3	562	239	48	23	872	-1059	-187
2014-2015	8	-7	1	854	243	74	55	1226	-941	285
2015-2016	7	-4	3	821	197	27	9	1054	-953	101
2016-2017	6	-5	1	1296	212	31	7	1546	-877	669
2017-2018	18	-5	13	4947	429	113	7	5496	-1386	4110
Average	9	-5	4	1696	264	59	20	2039	-1043	996









MBR0065 Page 1 of 1 8/27/2018 9:23:33AM